Welcome

XRT Seminar: Non-invasive 3D images of plants, soils, food or small animals provide great opportunities for your research

23 March 2017





Introduction Shared Research Facilities and today's seminar

Petra Caessens, Manager Operations Shared Research Facilities Wageningen, 23 March 2017





Shared Research Facilities in practice For researchers from in and outside WUR





<u>Video</u>

Wageningen University & Research, Shared Research Facilities

Investments in and providing access to advanced research equipment

 Microscopy & imaging
 Advanced inass spectrometry

Organise facility-sharing WUR / Campus

Organise seminars to stimulate facility sharing














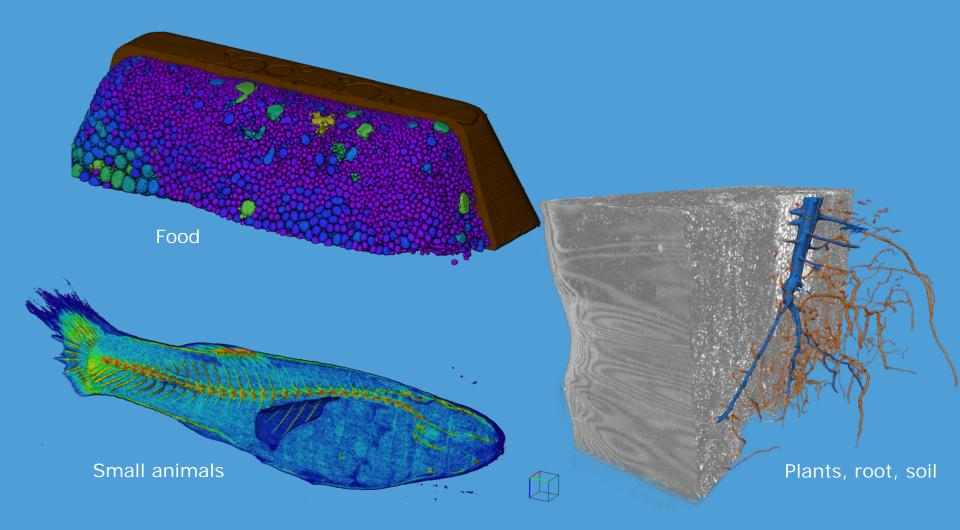
Lab Facilities Search

Today: X-ray tomography (XRT)





Today: X-ray tomography (XRT)





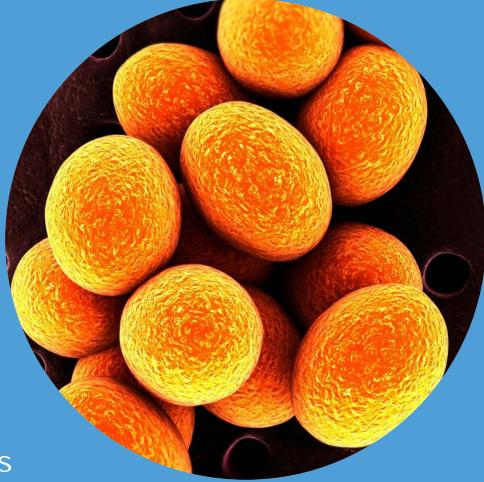
Programme



- 12.00 Welcome and introduction
- 12.05 XRT in a nutshell by Remco Hamoen (WFBR)
- 12.30 Focus sessions: collecting questions
 - Remco Hamoen
 - Erik Esveld
- 12.50 Gathering questions focus session
- 13.00 Answering questions and discussion
- 13.25 Closing



Contact us



Shared Research Facilities

www.wur.eu/shared-research-facilities

